Uncompensated/Compensated and Compensated Calibrated

## XPC, XPCL, XPX, XPXL Series

#### FEATURES

- Low Cost, Small Size
- Temperature Compensated
- Zero and Span Calibrated
- Millivolt Output
- Differential, Gage and Absolute Pressure
- Constant Voltage
   Excitation
- High Impedance Low Current


### **TYPICAL APPLICATIONS**

- Medical Applications
- Applications Requiring Small Size
- Applications Requiring Vacuum and Positive
- Pressure Reference, or Both



PERSONAL INJURY DO NOT USE these products as safety or emergency stop devices or in any other application where failure of the product could result in personal injury.

Failure to comply with these instructions could result in death or serious injury.



### **GENERAL DESCRIPTION**

The XPC/XPCL and XPX/XPXL Series sensors integrate silicon micromachined sensing technology, temperature compensation, and calibration in a complete family of low cost packages. This series offers the most cost-effective solution for design requirements.

These piezoresistive pressure sensors use micromachined silicon chips mounted on a ceramic and protected with a plastic cap. Several tube arrangements with nylon housings are available for various pressure applications.

On devices of 5 psi and above, the topside of the chip is protected against humidity by a Silgel coating. While the sensors are designed for use with noncorrosive, nonionic pressure media, they accommodate many gases that are used in medical applications.

### **WARNING**

### **MISUSE OF DOCUMENTATION**

- The information presented in this product sheet is for reference only. Do not use this document as a product installation guide.
- Complete installation, operation, and maintenance information is provided in the instructions supplied with each product.

Failure to comply with these instructions could result in death or serious injury.

### Uncompensated/Compensated and Compensated Calibrated

# XPC, XPCL XPX, XPXL Series

### **ELECTRICAL SPECIFICATIONS**

	XPC and XPCL @ 12 Vdc, 25 °C [77 °F]			XPX and XPXL @ 5 Vdc, 25 °C [77 °F]			
	Min.	Тур.	Max.	Min.	Тур.	Max.	Units
Excitation Voltage	3.0	12.0	16.0	3.0	5.0	12.0	Vdc
Null	-1.0	0	1.0	-50	0	50	mV
Offset Temperature Shift 0 °C to 70 °C [32 °F to 158 °F]**			±1.0		±0.5		mV
Full Scale Temperature Shift 0 °C to 70 °C [32 °F to 158 °F] <sup>1</sup>			±2		-2050 PPM/°C		% Span
Linearity, Hysteresis Error <sup>2</sup>		0.25	1.0		0.25	1.0	% Span
Input Resistance	5.0			5.0			kΩ
Output Resistance		3.0			3.0		kΩ
Operating Temperature	-25 [-13]		85 [185]	-25 [-13]		85 [185]	°C [°F]
Storage Temperature	-40 [-40]		125 [257]	-40 [-40]		125 [257]	°C [°F]
Common Mode Pressure			50			50	psi
Weight		2			2		gram

 Note 1:
 Shift is relative to 25 °C [77 °F]

 Note 2:
 Measured at 1/2 full scale rated pressure using BFSL

#### **ABSOLUTE OUTPUT**

FS Pressure	XPC@ 12 Vdc, 25 °C [77 °F] Output Full Scale Span, (mV)			XPX @ 5 Vdc, 25 °C [77 °F] Output Full Scale Span, (mV)			Overpressure (Psi)	
	Min.	Тур.	Max.	Min.	Тур.	Max.	Max.	
5 psi	57	60	63	112	168.5	225	15	
15 psi	85	90	95	168	253	338	45	
30 psi	85	90	95	168	253	338	90	
60 psi	85	90	95	189	263.5	338	180	
100 psi	95	100	105	210	295	380	250	

### GAGE/DIFFERENTIAL<sup>1</sup> OUTPUT

FS Pressure	XPC and XPCL @ 12 Vdc, 25 °C [77 °F] Output Full Scale Span, (mV)			XPX and XPXL @ 12 Vdc, 25 °C [77 °F] Output Full Scale Span, (mV)			Overpressure (Psi)
	Min.	Тур.	Max.	Min.	Тур.	Max.	Max.
4 in H2O	23	25	27	50	68	86	3
10 in H2O	19	20	21	40	78.5	112	3
1 psi	17	18	19	40	75	110	3
5 psi	57	60	63	112	168.5	225	15
15 psi	85	90	95	168	253	338	45
30 psi	85	90	95	168	253	338	90
60 psi	85	90	95	189	263.5	338	180
100 psi	95	100	105	210	295	380	250
150 psi	85	90	95	187	262.5	338	250

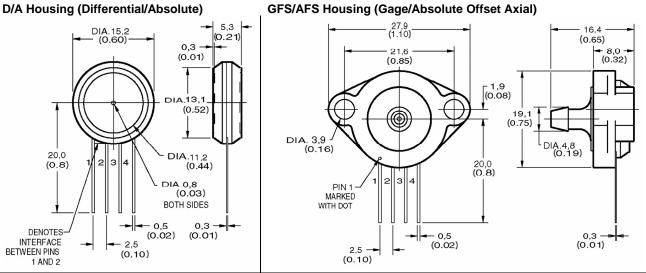
Note 1: Differential common mode pressure should not exceed 50 psi

### Uncompensated/Compensated and Compensated Calibrated

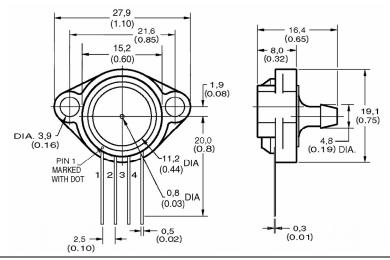
# XPC, XPCL XPX, XPXL Series

### PHYSICAL DIMENSIONS for reference only mm (in)

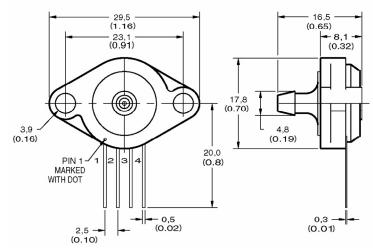
D/A Housing (Differential/Absolute)



#### **GBFS Housing (Gage Backside Offset Axial)**

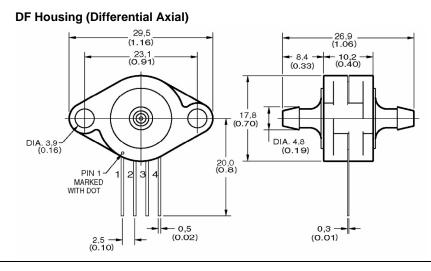


GF/AF Housing (Gage/Absolute Axial)

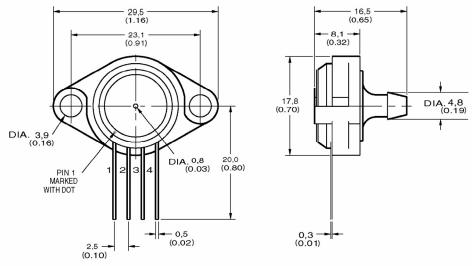


# Uncompensated/Compensated and Compensated Calibrated

# XPC, XPCL XPX, XPXL Series

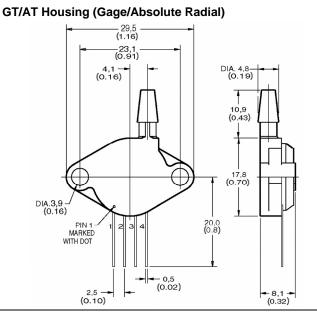


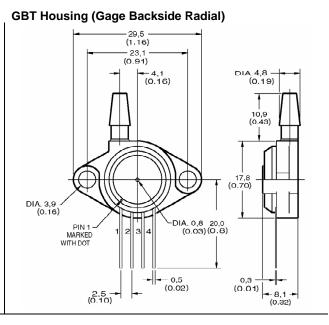
#### GBF Housing (Gage Backside Axial)



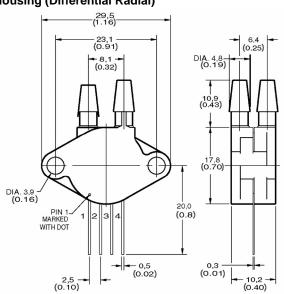
Uncompensated/Compensated and Compensated Calibrated

# XPC, XPCL XPX, XPXL Series

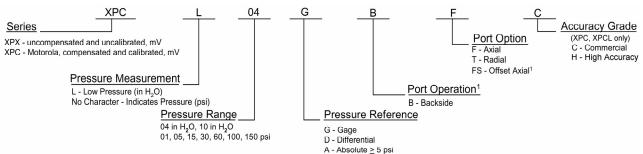




#### **DT Housing (Differential Radial)**



### CPC/CPCL/CPX/CPXL SERIES ORDER GUIDE

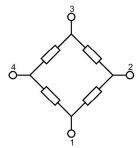


Note 1: Option available in ported gage version only

# Uncompensated/Compensated and Compensated Calibrated

# XPC, XPCL XPX, XPXL Series

### EQUIVALENT CIRCUIT



- Pinout 1. -V Excitation 2. + Output Signal 3. +V Excitation
- 4. Output Signal

#### Media Compatibility Clean, dry gases only P1 Port: Media must be compatible with epoxy based adhesive and silicon gel. P2 Port: Media must be compatible with nylon housing, epoxy based adhesive and silicon.

#### WARRANTY/REMEDY

Honeywell warrants goods of its manufacture as being free of defective materials and faulty workmanship. Contact your local sales office for warranty information. If warranted goods are returned to Honeywell during the period of coverage, Honeywell will repair or replace without charge those items it finds defective. The foregoing is Buyer's sole remedy and is in lieu of all other warranties, expressed or implied, including those of merchantability and fitness for a particular purpose.

Specifications may change without notice. The information we supply is believed to be accurate and reliable as of this printing. However, we assume no responsibility for its use.

While we provide application assistance personally, through our literature and the Honeywell web site, it is up to the customer to determine the suitability of the product in the application.

For application assistance, current specifications, or name of the nearest Authorized Distributor, contact a nearby sales office. Or call: 1-800-537-6945 USA/Canada

1-815-235-6847 International **FAX** 

#### 1-815-235-6545 USA INTERNET www.honeywell.com/sensing

info.sc@honeywell.com

### Honeywell

Sensing and Control www.honeywell.com/sensing Honeywell 11 West Spring Street Freeport, Illinois 61032